# **EMPIRE SERIES**<sup>™</sup> CONCEALED FASTENED WALL PANELS



# **CONCEALED FASTENED WALL PANELS**

# **EMPIRE SERIES™**

# **Box Rib**

#### **Features**

- ▶ 24 ga. standard, 22 ga. optional
- ▶ Vertical and Horizontal installation
- ▶ Box rib profile offers a unique combination of bold, clean, symmetrical lines
- ➤ High-strength clip attachment allows thermal and seismic movement

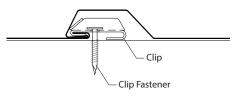
### **Benefits**

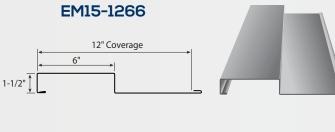
- Wide variety of configurations creating unique shadow lines
- A wide variety of profiles offers a greater range of design flexibility
- Complete control of finished aesthetics
- Rain-screen ready

### Testing

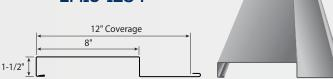
- ASTM E 283, 331 Air & Water Penetration
- ASTM E 1592 Load Testing
- ASTM E 330 Load Testing

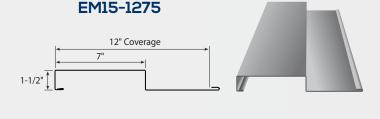
## **Clip Attachment Detail**



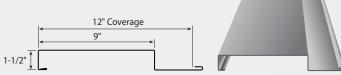


#### EM15-1284



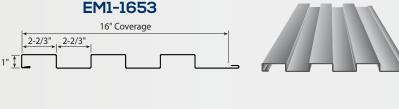



EM15-1293











EM1-1212

2-2/3"

1" 🚺

12" Coverage



